

RESILIENT WEDGE GATE VALVE, OS & Y, RISING STEM, FLANGED FOR FIRE MAIN

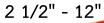
DESCRIPTIONS

The SCI resilient wedge gate valve Model 105U is recommended for fire main and distribution service available in 2 1/2"-12" sizes.

Model 105U gate valve is designed to offer resistance against high differential pressure and back pressure or back flow, also suitable for use as a tight shut-off service.

QUALITY CERTIFIED BY:

Sizes









APPROVED NO.3024398



LISTED NO.2100 122.7

FEATURES

- Rising stem
- Replaceable wedge
- Bubble tight shut-off
- Full port flow-low head loss
- Epoxy coated internal & external
- Vacanized encapsulated resilient wedge
- Three bosses are provided, one boss with tapped and plug

Fig. 172 MODEL 105U

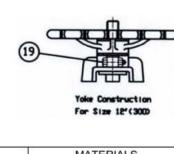
www.scivalve.com

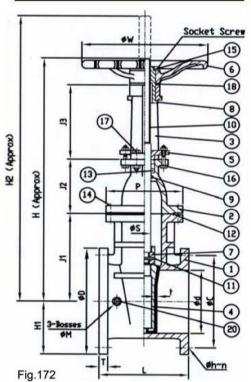




DIMENSIONS AND MATERIALS







NO.	PARTS	MATERIALS	ASTM. DESIGNATION						
1	Body	Cast Iron	A 126 Class B						
2	Bonnet	Cast Iron	A 126 Class B						
3	Yoke	Cast Iron	A 126 Class B						
4	Disc	Cast Iron & Rubber (Buna N)	A 126 Class B & D 2000 BK 707						
5	Gland	Cast Iron	A 126 Class B						
6	Hand Wheel	Cast Iron	A 126 Class B						
7	Stem Nut	Bronze	B 62						
8	Yoke Sleeve	Bronze	B 62						
9	O-Ring	Rubber (Buna N)	D 2000 BK 707						
10	Ctorre	Bronze	B 21						
	Stem	Stainless Steel	A 276 Type 304						
11	Roll Pin	Stainless Steel	A 276 Type 304						
12	Bonnet Gasket	Rubber (Buna N)	D 2000 BK 707						
13	Packing	PTFE Impregnated Braided	-						
14	Bonnet Bolt & Nut	Galvanized Steel	A 307 Grade B						
15	Hand Wheel Nut	Galvanized Steel	A 307 Grade B						
16	Gland Bolt & Nut	Galvanized Steel	A 307 Grade B						
17	Yoke Bonnet Bolt & Nut	Galvanized Steel	A 307 Grade B						
18	Hand Wheel Washer	Brass	B 21						
19	Yoke Bolt & Nut	Galvanized Steel	A 307 Grade B						
20	Plug	Malleable Iron	A 47						

Remark: Part NO. 4

Disc (Cast Iron ASTM. A126 Class B) encapsulated with Rubber (Buna N ASTM. D 2000 BK 707)

SIZE Ø		۹.	Flanged ANSI B 16.1CL.125					u	Н,	H,	øw	øs	ØМ		1	1	1	В	NO.	CV	CV Approx.Weig	
in	mm	-	ØD	ØC	Øh	n	Т	Н	114	1 '2	DVV	200	DIVI	·	J,	02	3		of Turns	Factor	Kgs	lbs.
2 1/2"	65	190	178	140	19	4	17. 5	336	89	403	180	25.4	1/2" PT.	3	120	62	100	143	13	500	22.5	49.6
3	80	203	191	152	19	4	19	394	96	467	180	25.4	1/2" PT.	3	130	94	104	152	16	740	29	64
4	100	229	229	191	19	8	23.8	485	115	579	250	28.6	1/2" PT.	4	147	135	134	163	22	1310	43.2	95.2
6	150	267	279	241	22.2	8	25.4	633	140	747	300	31.75	1/2" PT.	4	212	166	190	196	30	2950	73.5	162
8	200	292	343	299	22. 2	8	28.6	776	172	992	345	34.9	3/4" PT.	4	282	179	238	227	33	5250	127	280
10	250	330	406	362	25.4	12	30.2	968	203	1222	407	44	1" PT.	4	323	250	300	242	41	8220	207	456.2
12	300	356	483	432	25.4	12	31.8	1111	242	1410	450	44	1" PT.	6	383	262	370	284	49	11820	335	737

